

CORPORATE PRESENTATION

CERRO CALICHE GOLD PROJECT Mexico's Next Gold Mine

TSXV: SGO | OTCQB: SMOFF | FRA: 23SP

MAY 2024

Forward-Looking Statement

Forward-Looking Statement Cautions:

"Forward-looking information" as defined in applicable Canadian securities legislation. All statements other than statements of historical fact, included in this release, including, without limitation, statements regarding the Cerro Caliche project, and future plans and objectives of the Company, including the NPV, IRR, initial and sustaining capital costs, operating costs, and LOM production of Cerro Caliche, constitute forward looking information that involve various risks and uncertainties. Forward-looking information is based on a number of factors and assumptions which have been used to develop such information, but which may prove to be incorrect, including, but not limited to, assumptions in connection with the continuance of the Company and its subsidiaries as a going concern, general economic and market conditions, mineral prices, the accuracy of Mineral Resource Estimates. There can be no assurance that such information will prove to be accurate and actual results and future events could differ materially from those anticipated in such forward-looking information. Important factors that could cause actual results to differ materially from the Company's expectations include exploration and development risks associated with the Company's projects, the failure to establish estimated Mineral Resources or Mineral Reserves, volatility of commodity prices, variations of recovery rates, and global economic conditions. The forward-looking information contained in this release is made as of the date of this release. The Company disclaims any intention or obligation to update or revise any forward-looking statements, whether as a result of new information, future events or otherwise, except as required by law or the policies of the TSX Venture Exchange. Readers are encouraged to review the Company's complete public disclosure record on SEDAR at www.sedar.com.

Qualified Person:

All scientific or technical information contained in this presentation has been reviewed and approved by Stephen Kenwood, P.Geo., a Director of Sonoro Gold Corp., who is a "Qualified Person" as defined in National Instrument 43-101 of the Canadian Securities Administrators.



TSXV: SGO | OTCQB: SMOFF | FRA: 23SP

WHY INVEST IN SONORO GOLD?

COMPANY HIGHLIGHTS

- Publicly listed gold exploration and development company (TSXV: SGO) (OTCQB: SMOFF) (FRA: 23SP)
- Highly experienced management team in financing & developing mineral resources
- Highly experienced technical team in discovering & developing gold deposits with 5M oz discovered
- Collectively developed 12 gold and copper mines
- Two precious metals properties in Sonora,
 Mexico
 - 1. Cerro Caliche Gold Project Flagship
 - 2. San Marcial Gold & Silver Project



Chairman & Director
40 years experience in financing,
development & operations in the
international resource sector.

Kenneth MacLeod

John Darch



Jorge Diaz
Vice Chairman & VP Operations
50 years mining experience including development and construction of the Mulatos Mine and La Colorada Mine.



President & CEO

40 years experience as financier, developer
& operator in the resource sector including
nine years in Mexico.



Melvin Herdrick
P.Geo, VP Exploration
50 years experience, formerly Head of
Exploration Mexico for Phelps Dodge &
Pediment Gold.



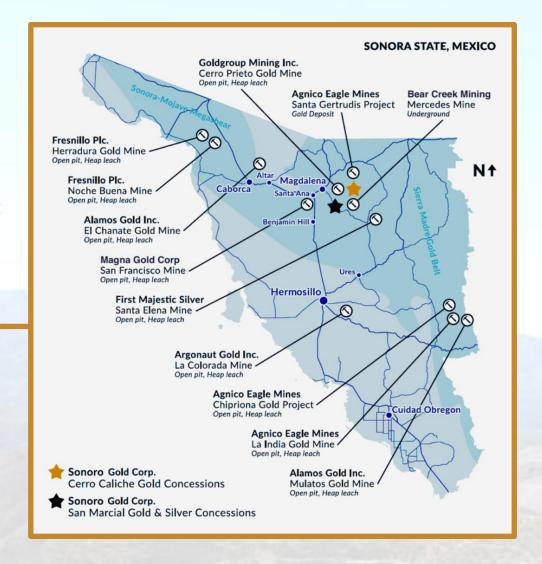
Oscar González
Chief Geologists & Project Manager
20 years experience in mineral exploration
and development within Mexico.



LOCATION

- 3 hours north of Hermosillo
- 3 hours south of Tucson, AZ
- ✓ First-class infrastructure
- ✓ Pro-mining jurisdiction
- ✓ Neighbouring Gold Mines
 - Bear Creek Mining's Mercedes Gold Mine
 - Agnico Eagle's Santa Gertrudis Gold Project
 - Magna Gold Corp's San Francisco Mine







CERRO CALICHE GOLD PROJECT

- Oxide Gold-Silver Deposit
- 498 Drill holes & 55,360 m of Drilling Data
- Mineral Resource Estimate (MRE) Filed Mar 2023
- Preliminary Economic Assessment (PEA) Filed Oct 2023
- Amenable to Open-Pit, Heap-Leach Mining
- Permitting Phase for Near-Term Production

\$1,800/oz Gold Price

USD \$71.4M / \$47.7M

Pre-Tax / Post-Tax NPV (5%)

59% / 45%

Pre-Tax / Post-Tax IRR

2.9 Years

Payback Period

\$2,000/oz Gold Price

USD \$116.8M / \$77M

Pre-Tax / Post-Tax NPV (5%)

85% / 63%

Pre-Tax / Post-Tax IRR

2.4 Years

Payback Period

CERRO CALICHE MRE

Indicated Mineral Resources 19.9 Mt

✓ 290,000 oz AuEq @ 0.46 g/t

Inferred Mineral Resources 10.5 Mt

✓ 150,000 oz AuEq @ 0.44 g/t

Potential Target Mineralization*

- **✓** 15 to 22.5 Mt containing:
 - > 125,000 to 285,000 oz AuEq

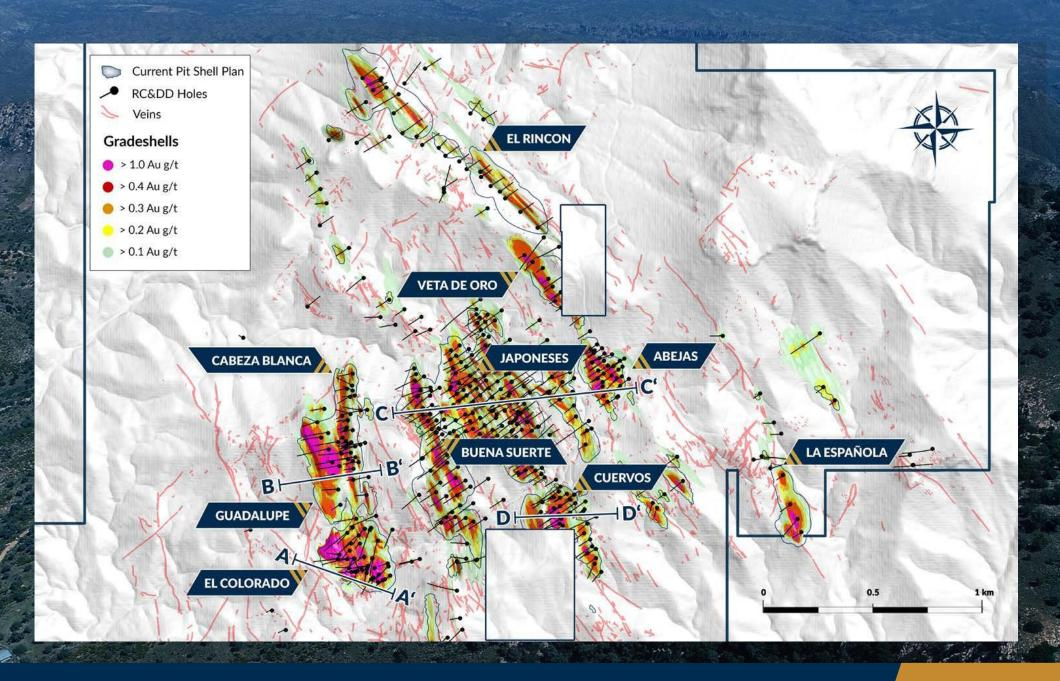
CERRO CALICHE PEA

✓ AuEq (oz) Recovered	297,575
✓ Initial Capital Costs	\$15.5 M
✓ Sustaining Capital	\$15.5 M
✓ Cash Costs per Ounce	\$1,295
✓ AISC per Ounce	\$1,395
✓ Initial Life of Mine	9 Years

^{*}SRK Consulting (U.S.) Inc. January 26, 2023

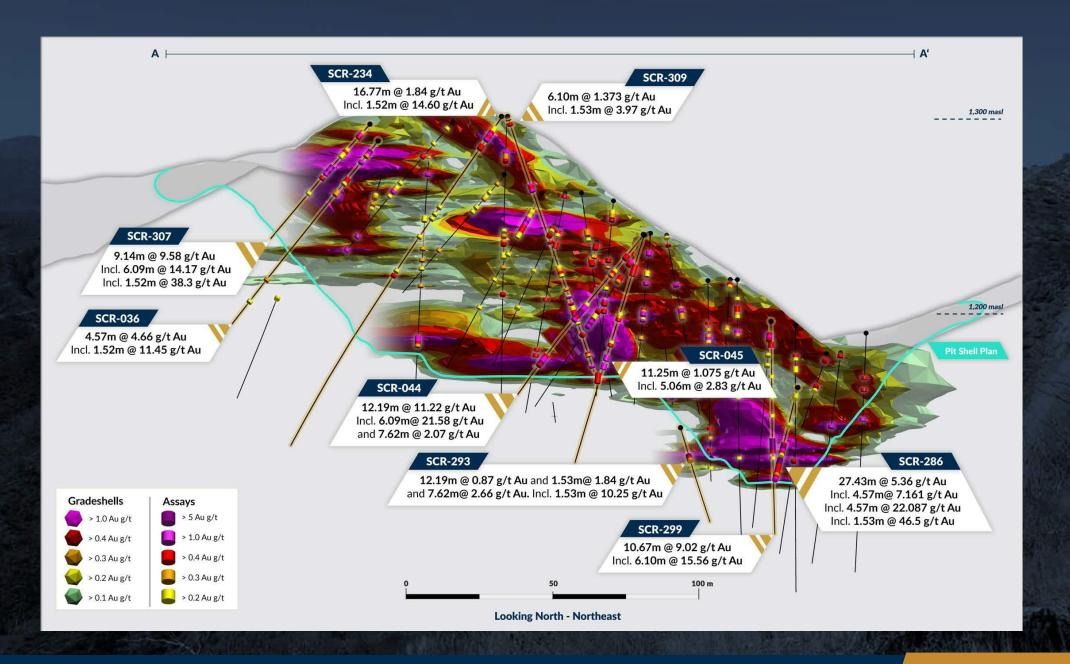


CERRO CALICHE DRILLING TO DATE



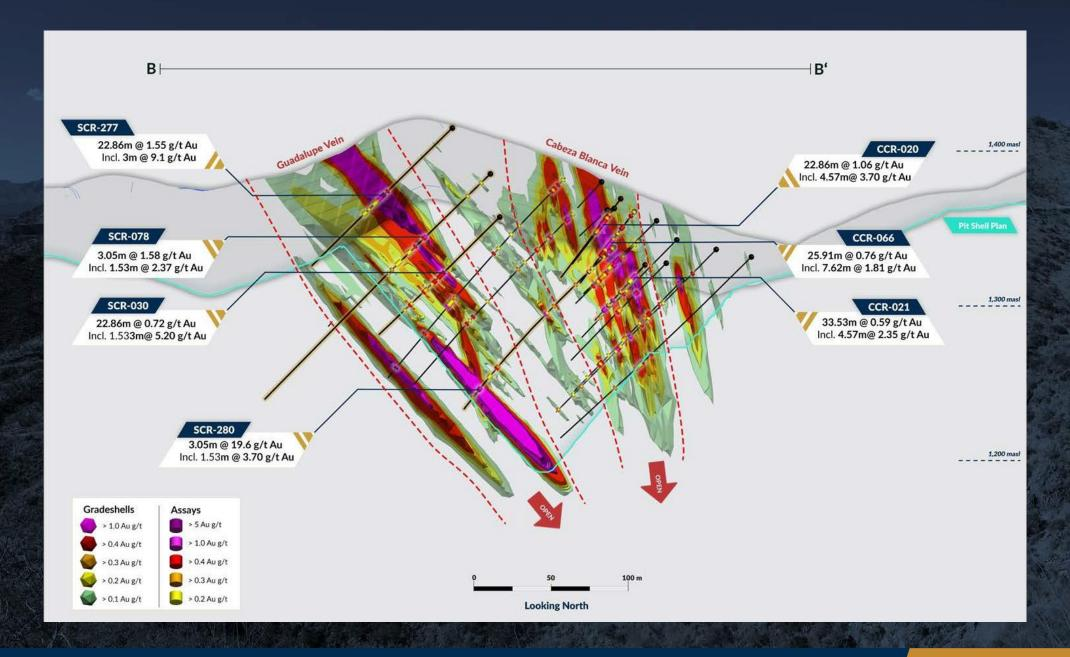


CERRO CALICHE: EL COLORADO SECTION A-A



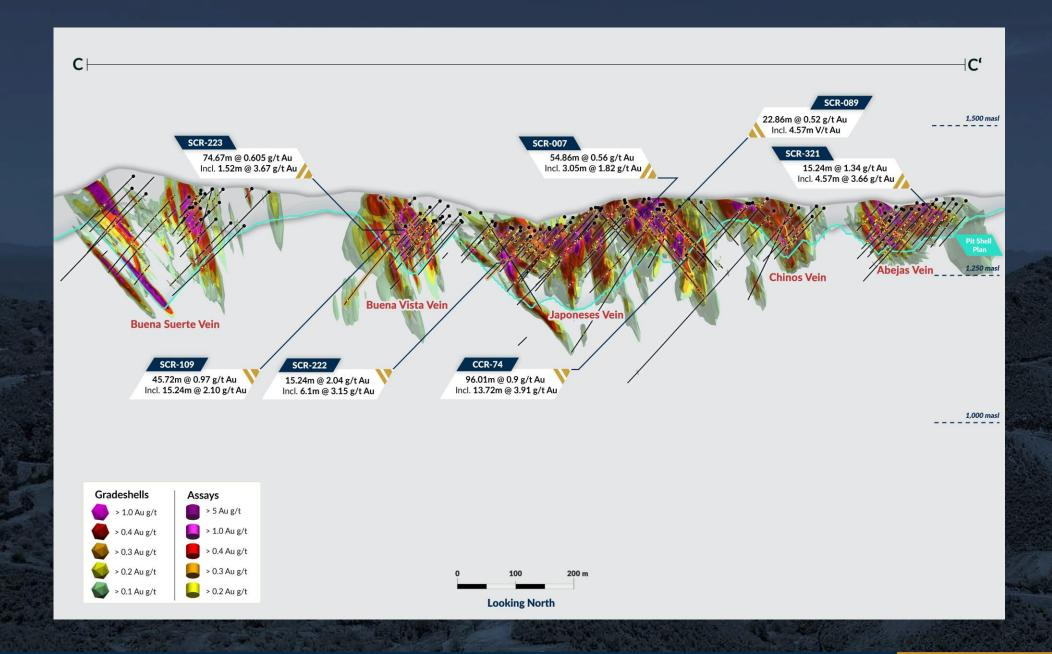


CERRO CALICHE: GUADALUPE - CABEZA BLANCA B-B



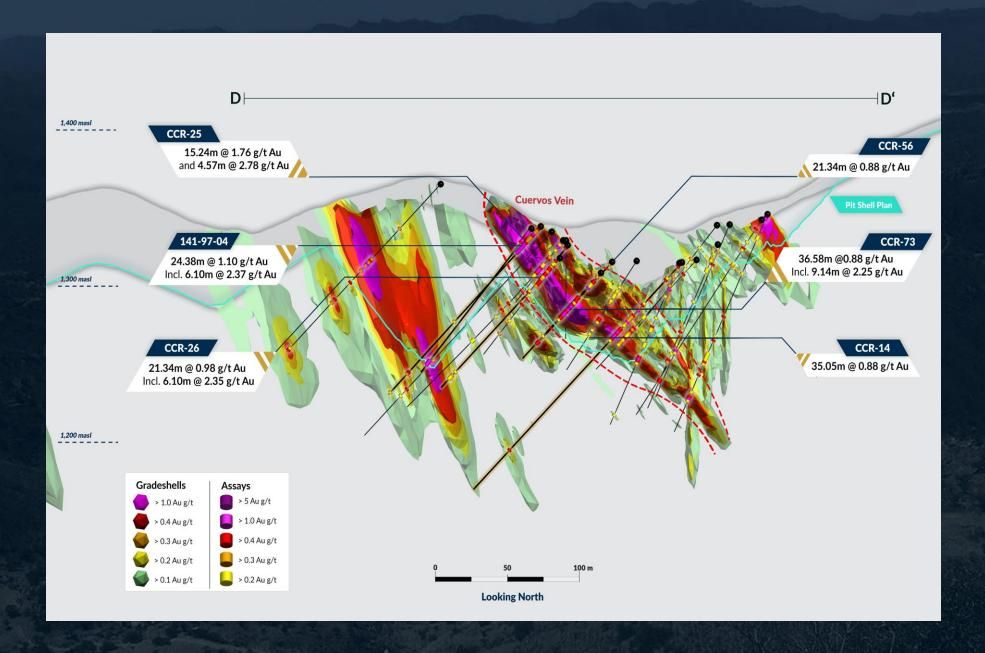


CERRO CALICHE: SECTION CENTRAL ZONE C-C



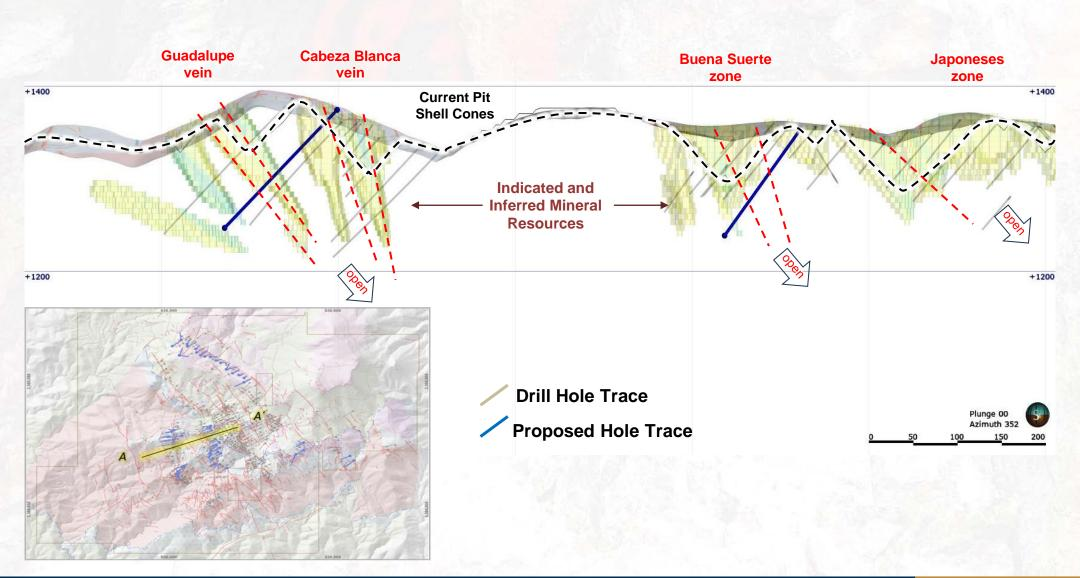


CERRO CALICHE: CUERVOS SECTION D-D





CROSS SECTION LOOKING NW



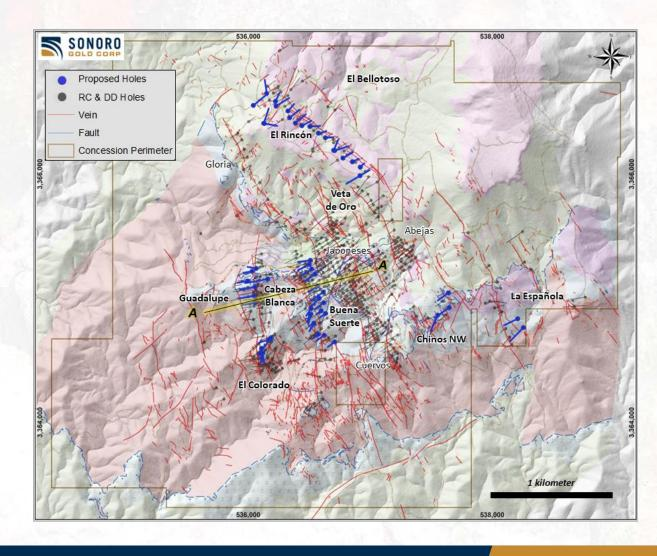


TARGETED EXPANSION DRILLING PROGRAM

- ✓ Expand Higher-Grade Western Zones
- ✓ Increase overall resource size
- ✓ Increase resources within pit shells
- ✓ Drill deeper into zones open to depth
- ✓ Infill drilling to decrease strip ratio

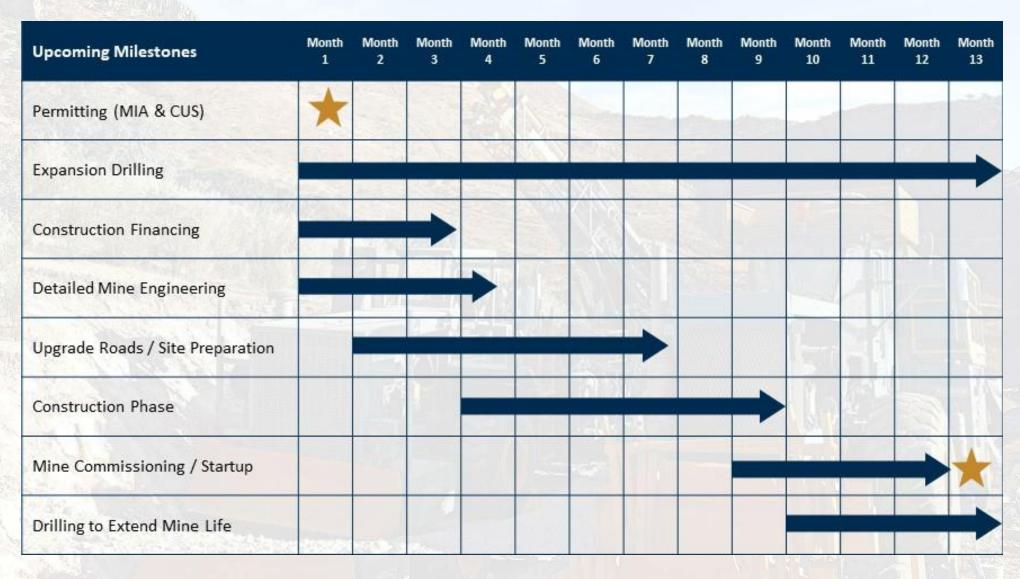
Cerro Caliche Drilling Targets

Mineralized Zones	Holes	Meters
El Rincon	20	3,500
Chinos Altos	3	550
La Española	2	400
Cabeza Blanca - Guadalupe	7	1,050
Buena Suerte	18	2,400
El Colorado	6	990
Total	56	8,890





Cerro Caliche: Project Timeline*



^{*}Note: This document contains certain "forward-looking statements" within the meaning of Canadian securities legislation, with respect to the Company's plans and forecasts for its Cerro Caliche Project. Readers are cautioned to review the qualifications on slides 2 of this document regarding such forward-looking statements.




Capital Structure

Share Structure

Trading Symbols	CANADA TSXV: SGO USA OTCQB: SMOFF	
	GERMANY FRA: 23SP	
Recent Share Price Range	\$0.04 - 0.07	
Year High/Low	\$0.035 / \$0.10	
Average Monthly Volume (6 months)	4.2M	
Market Capitalization	\$10.5M	
Current Issued & Outstanding	189.4M	
Warrants (\$0.225) (Exp. June & October 2024)	24.5M	
Warrants (\$0.15) (Exp. June & August 2025)	22.6M	
Warrants (\$0.07) (Exp. February & March 2027)	23.5M	
Shares Fully Diluted	260.0M	



TSXV: SGO | OTCQB: SMOFF | FRA: 23SP





HAVE QUESTIONS?

GET IN TOUCH WITH SONORO GOLD CORP

Suite 300 – 2489 Bellevue Avenue West Vancouver, BC V7V 1E1

> www.sonorogold.com info@sonorogold.com

Tel: 604.632.1764

www.sonorogold.com

